

AC/DC switching power transfer device Constant Voltage | max. 3,33A | max.40W | 12Vdc AC plug: C8 | DC plug: Barrel Type 2,1x5,5x11mm, Inside +

Input Electrical Specification

Input Voltage

Maximum Voltage	264 VAC
Normal Voltage	100 ~ 240 VAC +/- 10% full range.
Normal line input	115Vac/60Hz, 230Vac/50Hz.
Input Frequency	
Input Frequency	47~63 Hz



Input Current

1.0A(Max.) @ 115Vac input with full load. 0.75A(Max.) @ 230Vac input with full load.

Energy saving standards

Designed to meet the following standard: CoC Tier II

Efficiency

Efficiency \geq 88.59% (avg.) normal input & 25%, 50%, 75% ,100% of max output load Efficiency \geq 78.59% (avg.) normal input & 10% of max output load

No Load Power Consumption

No Load Watt < 75mW at normal line input.

Configuration

2-wire AC input (Line ,Neutral)

Input Fuse

The hot line side of the input shall have a fuse, rating (3.15A/250V)

Inrush Current

≤ 70A at 110 Vac	At cold start, maximum load
≤ 140A at 220 Vac	At cold start, maximum load

Line Regulation

This line regulation is less than \pm 1%, of rated output voltage @ full load

Hold Up Time

 \geq 8.3 mSec., @ Normal line, with full load.

Rise Time

 \leq 50 mSec.,@ 100 \Box 240VAC input, with full load from 10% to 90% of output voltage.

1

Rev. A | Date: 16. Aug. 2021

NEUMÜLLER Elektronik GmbH





Turn-ON Time

The output voltage should rise to 90% of rated output voltage in less than 3 SEC. from AC apply to 110Vac start up.

Output Requirements

Output Voltage and Current

Output Voltage	Current Min.	Current Max
(VDC)	(A)	(A)
+12V	0	3.33A

Combine Regulation

Voltage	Tolerance
(VDC)	(%)
+12V	+5/,-5

Dynamic Load Regulation

±5% excursion for 50% - 100% or 100% - 50% load change of DC output at any frequency up to 1KHz(duty 50%)

Ripple & Noise

The power supply shall not exceed the following limits on the indicated voltage for 60Hz or 50Hz ripple, Switching frequency ripple and noise and dynamic load variations measured with a 20MHz bandwidth

Output	Ripple/Noise
+12V	2% max. of rated output voltage

Input condition : for rated voltage , Output condition : for max load

Ripple / Noise: 60Hz ripple + switching ripple and noise

Ripple & Noise are measured at the end of output cable which are added a 0.1uF ceramic capacitor and a 47uF electrolytic capacitor

Over Voltage Protection

180% Max. of the rated output voltage. The output voltage shall be shutdown and auto-recover mode when OVP occurred.

Over Current Protection

110 ~ 200% of rated output current. The adapter will enter protection at overload mode and no damage. It will enter into normal condition if the fault condition is removed.

Stability

2% Max. at constant load with constant input (after 30 minutes of operation).

Temperature Rise

Less than 45°C on top/bottom case at normal AC input & 80% load of DC output at environment temperature 25°C.

Drop-out

Output voltage shall remain within the specified regulation range, through the absence of a line input during 1/2 cycle, at full load and normal AC line input

Voltage Isolation

The DC ground will be isolated from the AC neutral and AC line.

2

Rev. A | Date: 16. Aug. 2021

NEUMÜLLER Elektronik GmbH



Reliability

MTBF (MIL-HDBK-217F)

The power supply shall be designed and produced to have a mean time between failure (MTBF) of 100,000 hours at 25° C

Environment

Temperature

Operating	0° C to +40° C
Storage	-20° C to +85° C

Humidity

Operating	10 to 90%
Storage	5 to 90%

Altitude

From sea level to 5,000Meter (operation) and 5,000Meter (non operation)

Safety

Hi-Pot Test

P ->S: 3000Vac 2Sec 10mA;

Insulation Test

500Vdc 3sec. between primary and secondary circuit. IR should $\geq 100 M\Omega$

Leakage Current

≤ 250uA,at 240 Vac/50 Hz

Safety

UL, CUL, TUV, CB, CE, FCC, BSMI, CU, IRAM, RCM, CCC

EMS

Items	Specification	Reference
ESD	Contact: ± 4KV	IEC 61000-4-2
ESD	Air: ± 8KV	IEC 61000-4-2
RS	Frequency: 80~1000MHz Field Strength: 3V/M, 80% AM(1KHz)	IEC 61000-4-3
EFT	1.0 KV on input AC power ports.	IEC 61000-4-4
Surge	Line to Line: ± 1KV (peak)	IEC 61000-4-5

3

Rev. A | Date: 16. Aug. 2021

EA10442G2401



EMI

Comply with Standards	
CISPR 32, EN 55032 Class B	
FCC PART 15 Class B	

Mechanical Characteristics

Physical Size

85.5 L x 35.7 W x 25.7 H (mm)

Enclosure material

94V-0 minimum

Output Cable (Reference)

UL1185 #16

Vibration Test

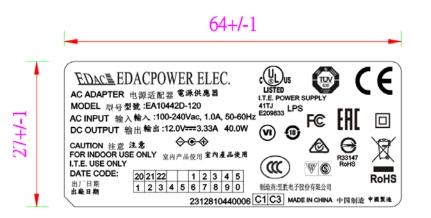
The vibration frequencies are set at 20Hz, with total amplitude of 1.5mm Along the 3 directions namely X-Y-Z. The each direction should be vibrated for 60 minutes, after testing no abnormal electrical or mechanical should occur.

Drop Test (Referencing to CSA C22.2 No.950/UL1950/UL1310/ EN62368)

Products shall be dropped from a height of 1000 mm onto a horizontal surface consists of hardwood at 13mm thick , mounted on two layers of plywood each 19mm to 20mm thick , all supported on a concrete or equivalent non-resilient floor. Upon conclusion of test , the equipment cannot into hazardous moving parts and hazardous voltage circuits need be operational , and need meet Hi-Pot specification requirement.

Net Weight (Reference)

160g




Rev. A | Date: 16. Aug. 2021

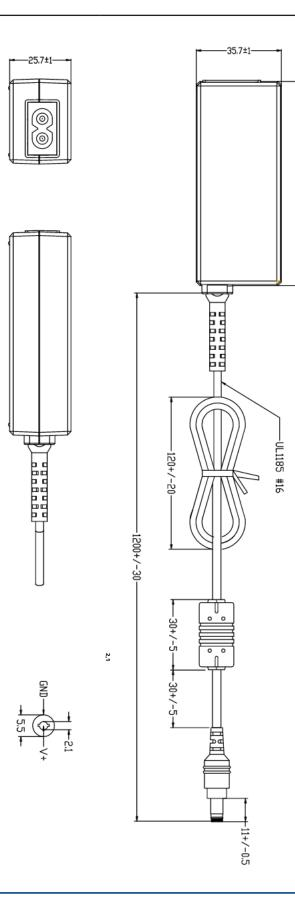




-85.5±1

Mechanical Specification





Rev. A | Date: 16. Aug. 2021

| 5